

Manual Keyboard Check Sheet

Date:/	//	/
--------	----	---

TOTAL PIPE ORGAN RESOURCES	Quote Only Order	Customer:					
D. Box 8325 * Erie, PA 16505-0325	Order Order	Order Number:					
14) 835-2244 Voice * (814) 838-0349 Fax	Project Name:			_			
TE: Please make an effort to provide us with a reason	nable delivery date. We will make every effort t	o meet or exceed that date	. Our typical production time o	n			
ndard keyboards is 60 days and special covering keyb	oards 90 days. Complete details and deposit mu	ist accompany the order to	be placed in production.				
iich Keyboard Depth Do You Prefer?	Keyboard Width	Ke	ey Incline:				
Standard Length, (19-1/2" Front to Back)	(Standard) 36-1/	8" Wide O.D.	Flat (Default)				
Short Depth, (15-1/2" Front to Back)	Special Width:		Inclined: Details Att	ached			
			Drop Sill Console: D	etails Attached			
I require less than 61 Notes on the keyboard	d, - (#) Notes:						
<u> </u>		Ke	Keyboard Slides & Guides:				
w Many Keyboards Do You Require?	Mounting Options:		Provide Slides and G	uides (Desk Skids & Track)			
1 Manual	Keyboards Mounted Complete		(Allows Keyboards to be p	ulled out for servicing)			
2 Manual	Unmounted Keyboards, provid						
3 Manual	* Manual Keys Cove	red	Provide 4" Extension	n on Bottom Keyboard			
🔲 4 Manual	* Frame, Pinned, Bla	nk Removable Piston Rail	(for Drawknob Consoles a	nd			
🔲 5 Manual	* Poplar Unfinished		Stopkey Consoles without	steps)			
	* No Springing or Ha	rdware					
tural Key Covering Options:			Keyboards Hinged a	t Desk, please			
White Synthetic	Key Cheek Wood Options:		provide hinges for b	ottom manual			
Crème Synthetic (Default)	Mahogany (Default)	Common Profile	es .				
White Satin Synthetic (No Gloss)	Walnut	EN	1S Finishing				
Crème Satin Synthetic (No Gloss)	Other, Species:		Unfin	ished (Default)			
Wood, Species:			*Pisto	n Bushings provided			
🔲 Faux Ivory (Syn. with Grain Pattern)	Which Front Profile Would You Like?	Sta	andard separa	tely, Not Installed			
Bone	Standard)					
	Square Square		Finish	to Provided Sample			
	70 Degrees	Sq	uare Samp	le Received//_			
arp Key Covering Options:	EMS						
Synthetic (Default)	Other: Profile Attached						
Satin Synthetic (No Gloss)		70	Degrees				
Ebony	Top Rail Options:						
Bone Capped Ebony	None		Style 1 Top Rail	Style 2 Top Rail			
Wood, Species:	Style #1, typically used for Stop	•		7//			
	Style #2, typically used for Tilti	•					
ounted Keyboard Springing Options	I have attached a Special Profil	e					
Rear Coil Spring (Default) Please add Tracker Touch							
				1111111			

Contacts and Wiring	Contact Diagle and Ciber Timed Wissers	- ۲ ما معم	ale Nilamural (Chanadanal)				vired out standard,	10 ft. with	enamel coated wire
4-Wire Contact Blocks and Silver Tipped Wipers Installed Each Manual (Standard)6-Wire Contact Blocks and Silver Tipped Wipers Installed Each Manual				Piston Head Color: White (Default) (Best Color Match to All Synthetic Coverings) Ivory					
Other:	Please Specify				Piston Dia			Piston Bu	ushing Color:
Unwired Wire Out Contact Rails Ft. to: Spreaders (Default)						5/8" Ø 9/16" ý	(Default) Ø		Black (Default) Maroon
						Special	Brown		
	IDC Connectors 8 Position .156 IDC Connectors 8 Position .100 Peterson Wire Wrap Connector	Centers			Piston Sty	OSI EM	IS Hall Effect (Defau IS Style (2 Ctc)	lt)	
	Other:		_				Board Switch	Engravin	g
Red		s for	_ VDC (Uninstalled)			Walker Other:			Standard Block Other:
Yellow Blue	Do not Provide F	Resistors, I	will provide		Engraving				- "
Green							provide nameplates te on drawing below Square		Rails
**** Please list keych	neek pistons in the margins - limit 2 per ch	n <mark>eek</mark> Man/Pe	Total Number of Pistor	ns:		☐ I would	Rounded End		ırd slip.
	PEDAL DIVISIONALS / GENERALS	REV	DIVISIONALS					SFZ	
MAN IV	00000		0000	\bigcirc			000) (
MAN III	00000		0000	\bigcirc			000) (
MAN II	00000		\bigcirc				$\circ \circ \circ$)	
MAN I (SET)	000000		0000	\bigcirc	\bigcirc		$\circ \circ \circ$		(CAN)
Signature			Middle C						
			Date:						

In order to release this information for production scheduling, a customer's signature and date MUST be present. By signing this document you are authorizing OSI to begin work on this project and verifying all information to be accurate. If additional notes are required, please provide on a separate sheet.

Manual Keyboard Information Sheet

AGO Suggested Standards - Manual Keyboards

Compass: CC to c4, 61 Notes

Overhang of the Keys: 4-1/4" - 2-1/2" surface to surface. Manuals may slope toward Great or be level.

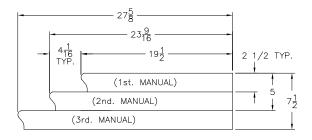
OSI Standard 4-1/16" - 2-1/2" for flat keyboards

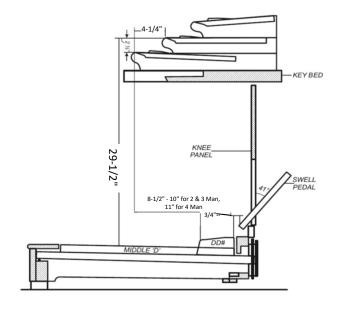
Depth of Touch: 5/16" to 3/8" Scant.

Point of Speech: Midway between top and bottom of travel of the keys.

Weight of Touch: 3-1/4 ounces with tracker touch recommended on electro-pneumatic instruments.

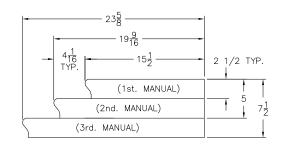
OSI Standard Keyboards Dimension



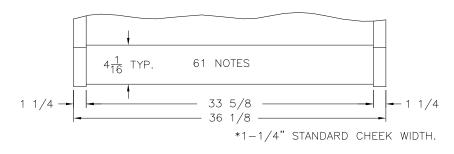


Measurements for Console

OSI Short Depth Keyboards



OSI Keyboard Width



Generally Accepted Keyboard Inclines

